THE NEW THE NEW THE NEW

Lakewood Shopping Center

Windsor, California

RENOVATIONS COMING SPRING 2017



John Schaefer Senior Vice President +1 415 451 2407 john.schaefer@cushwake.com Lic. 01251740 900 Larkspur Landing Circle Suite 295, Larkspur, CA 94939 Main +1 415 485 0500 Fax +1 415 485 1341 cushmanwakefield.com

TENA

Lakewood Shopping Center

Windsor, California



PROPERTY PROFILE

LocationLakewood Shopping Center, WindsorSpace
Available±680 - 5,342 SFRentContact Broker

Project Highlights

- Center is anchored by Raley's
- Clost proximity to Highway 101
- Ample parking on site
- Located in downtown Windsor, close to neighborhoods
- Great shop space opportunities
- Tenants include: US Postal Services, Subway, Papa Murphy's, Sprint, Little Caesars

DEMOGRAPHICS

	1-mile	3-mile	5-mile
Population	16,919	30,977	42,525
Avg. HH Income	\$95,307	\$94,200	\$92,918
Daytime Population	42,021	5,157	21,630

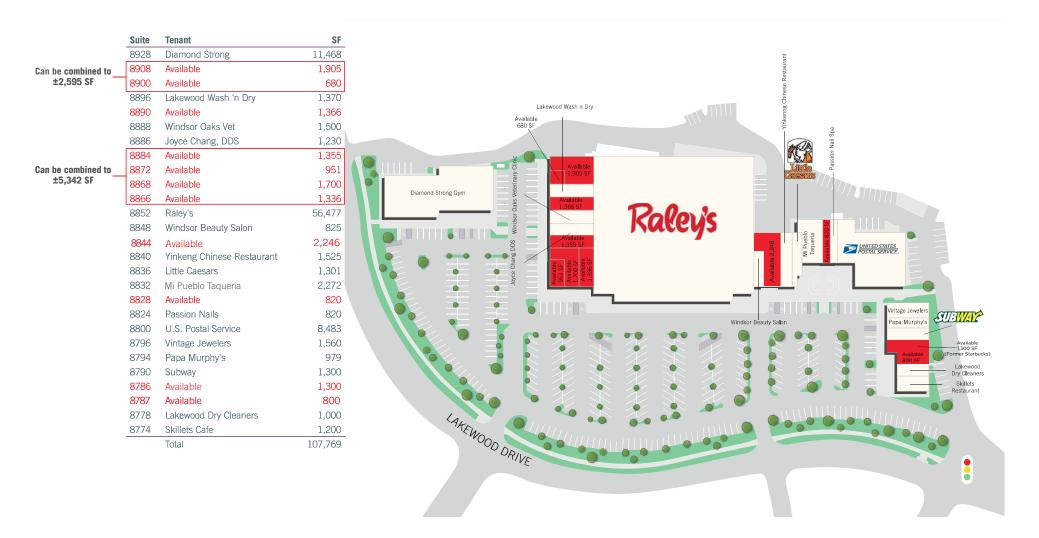




John Schaefer Senior Vice President +1 415 451 2407 john.schaefer@cushwake.com Lic. 01251740

Lakewood Shopping Center

Windsor, California



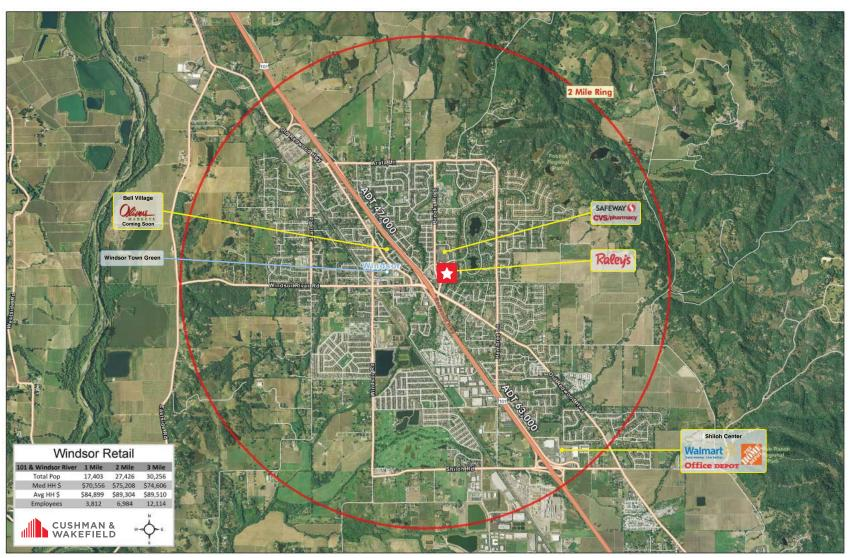


John Schaefer

Senior Vice President +1 415 451 2407 john.schaefer@cushwake.com Lic. 01251740

Lakewood Shopping Center

Windsor, California



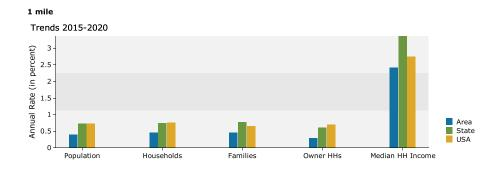


John Schaefer Senior Vice President +1 415 451 2407 john.schaefer@cushwake.com Lic. 01251740

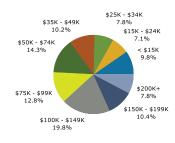
Lakewood Shopping Center

Windsor, California

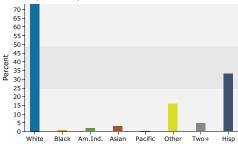
	1 mile	3 miles	5 mile
Census 2010 Summary			
Population	16,725	30,479	42,00
Households	5,692	10,350	14,88
Families	4,084	7,565	10,60
Average Household Size	2.93	2.92	2.7
Owner Occupied Housing Units	4,225	7,758	10,58
Renter Occupied Housing Units	1,467	2,592	4,30
Median Age	37.8	38.0	38.
2015 Summary			
Population	16,919	30,977	42,52
Households	5,769	10,536	15,09
Families	4,141	7,704	10,76
Average Household Size	2.93	2.91	2.7
Owner Occupied Housing Units	4,179	7,719	10,49
Renter Occupied Housing Units	1,590	2,816	4,60
Median Age	38.5	38.8	39.
Median Household Income	\$76,158	\$75,060	\$72,97
Average Household Income	\$95,307	\$94,200	\$92,91
2020 Summary			
Population	17,257	31,701	43,40
Households	5,904	10,818	15,45
Families	4,238	7,912	11,03
Average Household Size	2.92	2.90	2.7
Owner Occupied Housing Units	4,240	7,872	10,67
Renter Occupied Housing Units	1,664	2,947	4,78
Median Age	38.7	39.0	39.
Median Household Income	\$85,836	\$84,691	\$83,50
Average Household Income	\$109,841	\$109,057	\$107,22
Trends: 2015-2020 Annual Rate			
Population	0.40%	0.46%	0.419
Households	0.46%	0.53%	0.489
Families	0.46%	0.53%	0.499
Owner Households	0.29%	0.39%	0.359
Median Household Income	2.42%	2.44%	2.739



2015 Household Income



2015 Population by Race



Data for all businesses in area	1 mile	3 miles	5 miles
Total Businesses:	642	1,432	1,992
Total Employees:	4,202	15,157	21,630
Total Residential Population:	16,919	30,977	42,525
Employee/Residential Population Ratio:	0.25:1	0.49:1	0.51:1



John Schaefer Senior Vice President +1 415 451 2407 john.schaefer@cushwake.com